Precision Measurement and Compensation of Optical Stark Shifts for an Ion-Trap Quantum Processor

H. Häffner, S. Gulde, M. Riebe, G. Lancaster, C. Becher, J. Eschner, F. Schmidt-Kaler, and R. Blatt *Institut für Experimentalphysik, 6020 Innsbruck, Austria* (Received 22 October 2002; published 9 April 2003)

Using optical Ramsey interferometry, we precisely measure the laser-induced ac-Stark shift on the $S_{1/2}$ – $D_{5/2}$ "quantum bit" transition near 729 nm in a single trapped ⁴⁰Ca⁺ ion. We cancel this shift using an additional laser field. This technique is of particular importance for the implementation of quantum information processing with cold trapped ions. As a simple application we measure the atomic phase evolution during a $n \times 2\pi$ rotation of the quantum bit.

DOI: 10.1103/PhysRevLett.90.143602

PACS numbers: 42.50.Hz, 03.67.Lx, 32.80.Qk, 39.20.+q

Atomic two-level systems are currently discussed extensively for quantum information processing [1–3]. Typically, a qubit is encoded in an atomic transition between levels with extremely slow radiative decay: Hyperfine ground states are used as qubits which are connected via a far-off-resonant Raman transition [4]. Alternatively, the qubit is encoded in a superposition of a ground state and a long-lived metastable state [5], manipulated on a direct optical quadrupole transition. In both cases, the transition matrix element between the qubit levels is small, such that relatively high laser intensities are required to drive the transition. These strong electromagnetic fields will unavoidably lead to level shifts known as the dynamical or ac-Stark shift [6].

Even though a pure two-level system does not show ac-Stark shift if driven by resonant laser radiation, in real physical situations additional energy levels exist which lead to significant ac-Stark shifts of the qubit energy levels. Since quantum algorithms manifest themselves in many-particle quantum interference, any uncontrolled phase shift induced by manipulation of the qubits complicates the implementation of these algorithms considerably and must be avoided. The interest in fast one- and two-qubit manipulations aggravates the problem [7], since strong laser fields are required. Therefore, complications due to ac-Stark shifts arise in most realizations of quantum information processing with trapped ions [8,9]. Similar problems exist in precision spectroscopy [10] and with optical clocks [11,12]. For atoms trapped in optical potentials, however, the problems can be avoided, in particular, cases through a special choice of the trapping wavelength [13]. In Ref. [14], e.g., the inhomogenous broadening of a hyperfine transition of 85Rb atoms was suppressed using a bichromatic dipole trap.

In this Letter, we present a measurement which identifies different contributions to phase shifts of a qubit caused by ac-Stark level shifts. We determine the relative oscillator strengths of various contributing transitions. Finally, we show how to compensate for the ac-Stark shift experimentally. This compensation greatly simplifies the implementation of quantum algorithms. As an

application of the compensation method, we demonstrate the controlled sign change of a qubit wave function under rotation by 2π .

In the following, we focus on the qubit transition between the $S_{1/2}$ ground state and the metastable $D_{5/2}$ state (lifetime $\simeq 1$ s) in $^{40}\mathrm{Ca^+}$; see Fig. 1(a). We drive coherently the transition between the Zeeman components $|S_{1/2}, m = -\frac{1}{2}\rangle \equiv |S\rangle$ and $|D_{5/2}, m' = -\frac{1}{2}\rangle \equiv |D\rangle$. ac-Stark shifts of these levels are induced by off-resonant quadrupole coupling to other transitions within the $S_{1/2}-D_{5/2}$ Zeeman manifold, as well as by off-resonant dipole coupling to other levels $(S_{1/2}-P_{1/2},S_{1/2}-P_{3/2},D_{5/2}-P_{3/2})$.

We measure the ac-Stark shift induced by a laser pulse detuned from the $|S\rangle-|D\rangle$ transition ("Stark pulse") with a Ramsey interference experiment [15]. For this, we enclose the Stark pulse within a pair of Ramsey $\pi/2$ pulses resonant with the $|S\rangle-|D\rangle$ transition [see Fig. 1(b)]. Starting from the ground state $|S\rangle$, the first resonant Ramsey pulse transfers the ion to the superposition $\Psi_1=\{|S\rangle+i|D\rangle\}/\sqrt{2}$ (rotating frame). The Stark pulse shifts the levels $|S\rangle$ and $|D\rangle$ for the time τ it is applied. Since the coupling of this pulse to both levels is different, we denote the phases which are acquired as $\phi_S=\tau\delta_S$ and $\phi_D=\tau\delta_D$, respectively, and define $\Delta\phi=\phi_D-\phi_S$. Immediately before the second Ramsey pulse, the wave function is $\Psi_2=\{e^{-i\tau\delta_S}|S\rangle+ie^{-i\tau\delta_D}|D\rangle\}/\sqrt{2}$. Now the

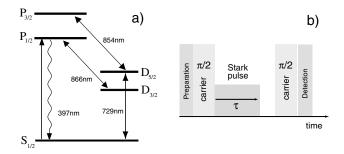


FIG. 1. (a) Level scheme of Ca^+ ion. (b) Ramsey method to detect the ac-Stark effect. The $\pi/2$ pulses are resonant; the Stark pulse is detuned. See text for more details.

143602-1

second Ramsey pulse is applied, transferring phase information into population and yielding the state $\Psi_3 = \frac{1}{2}e^{-i\phi_S}\{(1-e^{-i\Delta\phi})|S\rangle + i(1+e^{-i\Delta\phi})|D\rangle\}$. Finally, Ψ_3 is projected by a measurement of the probability to find the ion in the state $|D\rangle$, $P_D = \frac{1}{2}[1+\cos(\Delta\phi)]$. With this method we obtain the phase shift $\Delta\phi$ induced by a Stark pulse applied for duration τ . For a systematic measurement we vary the Stark pulse duration τ while keeping the separation of the Ramsey pulses constant. The frequency of the population variation $P_D(\tau)$ directly yields the Stark shift $\delta_D - \delta_S \equiv \delta_{\rm ac}$.

For the experiments, a single 40 Ca $^{+}$ ion is stored in a linear Paul trap made of four blades separated by 2 mm for radial confinement and two tips separated by 5 mm for axial confinement. Under typical operating conditions, we observe axial and radial motional frequencies $(\omega_{ax}, \omega_r)/2\pi = (1.7, 5.0)$ MHz. The trapped 40 Ca $^{+}$ ion has a single valence electron and no hyperfine structure.

We perform Doppler cooling of the ion on the $S_{1/2}$ – $P_{1/2}$ transition at 397 nm. Diode lasers at 866 and 854 nm prevent pumping into the D states. For sideband cooling and for quantum processing [5], we excite the $S_{1/2}$ to $D_{5/2}$ transition with a Ti:Sapphire laser near 729 nm. Random laser phase and ambient magnetic field fluctuations amount to a linewidth smaller than 100 Hz. With $\simeq 30 \,\mu \text{m}$ beam waist diameter and $\simeq 50 \,\text{mW}$ laser power, we achieve Rabi frequencies around 1 MHz, measured by driving $|S\rangle$ to $|D\rangle$ Rabi oscillations resonantly [4,5]. A constant magnetic field of 2.4 G splits the ten Zeeman components of the $S_{1/2}$ to $D_{5/2}$ multiplet. The chosen geometry and polarization allow excitation of $\Delta m = 0$ and ± 2 transitions only. We detect whether a transition to $D_{5/2}$ has occurred by applying the laser beams at 397 and 866 nm and monitoring the fluorescence of the ion on a photomultiplier (electron shelving technique). The internal state of the ion is discriminated with an efficiency close to 100% within 3 ms [5].

The measurement cycle (total duration 20 ms) consists of four consecutive steps: (i) Doppler cooling leads to low thermal vibrational states of axial and radial modes, $\langle n_r \rangle \approx 3$. (ii) Sideband cooling of the axial motion is performed on the $|S_{1/2}, m = -\frac{1}{2}\rangle \leftrightarrow |D_{5/2}, m' = -\frac{5}{2}\rangle$ transition, leading to more than 99% ground state population. Pumping into $|S_{1/2}, m = +\frac{1}{2}\rangle$ is counteracted by several short pulses of σ^- radiation at 397 nm. (iii) Ramsey spectroscopy on the $|S\rangle$ to $|D\rangle$ transition; see Fig. 1(b). The $\pi/2$ pulses have 8 μ s duration and 200 μ s separation. An intermediate off-resonant laser pulse (Stark pulse) with duration τ , Rabi frequency $\Omega_{\rm ac}$, and detuning $\Delta_{\rm ac}$ induces a phase shift $\Delta \phi = \delta_{\rm ac} \tau$. (iv) The final state after the second Ramsey pulse is determined by electron shelving. After this, laser light at 854 nm pumps the ion back to the $S_{1/2}$ ground state.

The sequence (i)–(iv) is repeated 100 times to measure P_D for each value of τ and $\Delta_{\rm ac}$. Varying τ yields data as shown in Fig. 2(a). From the fit of P_D to the data we find the ac-Stark shift $\delta_{\rm ac}$. For a given $\Delta_{\rm ac}$ each experiment

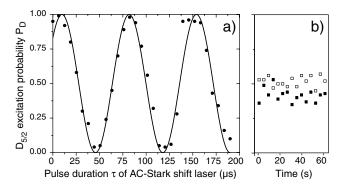


FIG. 2. (a) Ramsey pattern: The ac-Stark shift is determined as the oscillation frequency of $P_D(\tau)$; here $\delta_{\rm ac}/2\pi=13.9(0.2)$ kHz. The phase offset is due to a small detuning of the Ramsey pulses. (b) Compensation of the ac-Stark effect: The ion is illuminated by the Stark pulse and an additional off-resonant compensation laser field which causes an equal ac-Stark shift, but with opposite sign. Note that the frequency of both Ramsey pulses is detuned from the $|S\rangle$ to $|D\rangle$ transition frequency. Detuning and temporal separation of the pulses are chosen such that their relative phase is $\pi/2$; hence, P_D is close to 0.5. This improves the sensitivity to ac-Stark shifts. Data are taken alternating, with $\tau=0$ μs (solid) and 200 μs (open); see text for details. We estimate a residual $\delta_{\rm ac}/2\pi=0.25(3)$ kHz.

was conducted twice to cancel a slow phase drift of the Ramsey pulses due to a laser frequency drift on the order of 1 Hz/s: First the Stark pulse duration was increased with each step from $\tau=0$ to $\tau=200~\mu s$, then it was decreased again. The frequency detuning $\Delta_{\rm ac}$ of the Stark pulse is varied over several Zeeman resonances of the $S_{1/2}$ - $D_{5/2}$ manifold. Note that we extract only the modulus but not the sign of $\delta_{\rm ac}$ from the fit of P_D . The signs are attributed to the measured results according to the theoretical expectation discussed below. We determine the variation of the light intensity $I(\Delta)$ with the laser frequency detuning using a calibrated powermeter. From this we normalize the ac-Stark shift as $\delta_{\rm ac}I(\Delta)/I(0)$ to obtain the data plotted in Fig. 3.

There are three contributions to the ac-Stark shift: In our parameter regime the largest contribution is due to the different Zeeman transitions permitted by our particular geometry ($m=-\frac{1}{2}$ to $m'=\frac{3}{2},-\frac{1}{2},$ and $-\frac{5}{2}$). The second largest contribution arises from off-resonant dipole coupling of $S_{1/2}$ to $P_{1/2}, P_{3/2}$, and from $D_{5/2}$ to $P_{3/2}$. A third contribution is caused by off-resonant coupling to the motional sidebands. For Lamb-Dicke parameters of 0.07 (axial) and 0.02 (radial), we can neglect these contributions.

The other relevant contributions to the ac-Stark shift can be summarized as:

$$\delta_{\rm ac} = \frac{\Omega_{\rm ac}^2}{4} \left(2b - \frac{a_{-5/2}}{\Delta_{\rm ac} - \Delta_{-5/2}} - 2\frac{a_{-1/2}}{\Delta_{\rm ac}} - \frac{a_{3/2}}{\Delta_{\rm ac} - \Delta_{3/2}} \right). \quad (1)$$

Here $\Omega_{\rm ac}$ denotes the Rabi frequency of the Stark laser field. The transitions $m=-\frac{1}{2} \leftrightarrow m'=-\frac{5}{2}, +\frac{3}{2}$ are at $\Delta_{-5/2}$

143602-2

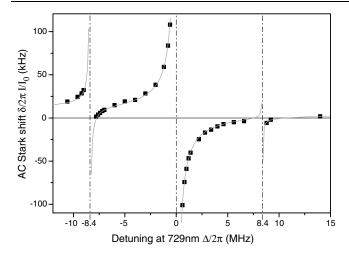


FIG. 3. The measured ac-Stark shift data [see Fig. 2(a)] are normalized according to the measured laser power $I(\Delta)/I(0)$ which varies by about 50% over the whole tuning range of Δ . This normalized data (squares) and calculated (line) Stark shift $\delta_{\rm ac}$ [Eq. (1)] are plotted versus the detuning $\Delta_{\rm ac}$ of the Stark pulse from the $|S\rangle-|D\rangle$ resonance. The divergences are due to the $(m=-\frac{1}{2}) \leftrightarrow (m'=-\frac{5}{2},-\frac{1}{2},+\frac{3}{2})$ resonances (from left to right). Two data points at large detunings are not shown. They read $\delta_{\rm ac}/2\pi=5.88$ and 8.49 kHz for detunings $\Delta_{\rm ac}/2\pi=40$ and 60 MHz, respectively, and are equally well described by the theoretical curve.

and $\Delta_{+3/2}$, which are $\pm (2\pi)8.4\,\mathrm{MHz}$ in the experiment. An explicit calculation of the matrix elements of quadrupole transitions is given in Refs. [16,17]. The coefficients $a_{-1/2}$, $a_{-5/2}$, and $a_{3/2}$ are the squares of the relative coupling strengths. We define $a_{-1/2}$ to be one, since the Ramsey spectroscopy is carried out on this transition. From the laser polarization and laser axis with respect to the magnetic field axis, we calculate [17] $a_{-5/2} = 0.278$ and $a_{3/2} = 0.0556$. The factor of 2 in the contribution of the $m = -\frac{1}{2}$ to $m' = -\frac{1}{2}$ transition appears because the Ramsey method is applied on this transition such that the shift of both the upper and the lower states is detected. From the other Zeeman components, however, only the shift of the lower state $|S\rangle$ becomes apparent. The constant b in Eq. (1) contains the squared relative coupling strengths to all other dipole transitions. No dependence on the laser detuning appears since the transitions are far off-resonant.

The optimum fit of Eq. (1) to the data in Fig. 3 is obtained with $a_{-5/2}=0.32\,(2),\ a_{+3/2}=0.05\,(2),\ b=0.112(5)/2\,\pi\,({\rm MHz})^{-1},\ {\rm and}\ \Omega_{\rm ac}/2\,\pi=357(3)\ {\rm kHz}$. We independently measured $a_{-5/2}=0.36(2)$ and $a_{+3/2}=0.05(1)$ with resonant Rabi oscillations. These values agree within their error margins with those obtained from the fit to the Stark shift data.

Most of the current proposals for quantum computation require that the ion is driven on the motional sidebands. Applying a laser on the blue axial sideband of the $|S\rangle \leftrightarrow |D\rangle$ transition ("gate laser") at a detuning of $\Delta/2\pi = +1.7$ MHz results in a negative ac-Stark shift.

However, shining in a second light field at a frequency whose ac-Stark shift is positive can compensate for this unwanted phase shift [14]. As discussed in the introduction, such an ac-Stark shift cancellation is a prerequisite for any quantum algorithm. Our method to determine the optimum setting of the compensation laser consists of the following steps: First we detune the gate laser by ≈ 80 kHz from the sideband resonance to avoid excitation into the D state (its ac-Stark effect, however, is still practically identical to that of a laser field resonant with the sideband). Then we minimize the total ac-Stark effect by adjusting the intensity and detuning of the compensation laser field such that the oscillations in P_D disappear. Both light fields are generated from the outut of a single Ti:Sapphire laser by driving a broadband acousto-optical modulator (in double pass configuration) with the two rf frequencies simultaneously. Since both light fields are derived from the same laser, intensity fluctuations do not affect the compensation.

The accuracy to which the ac-Stark effect can be nulled is proportional to $(2T_R)^{-1}S/N$, where T_R denotes the Ramsey interrogation time (here 200 μ s) and S/N the signal to noise ratio of the state measurement. Integrating this measurement for long times, to improve S/N, is limited by the frequency drift of the laser source near 729 nm (typically $\leq 1 \text{ Hz/s}$), since a drift of the relative phase of the Ramsey pulses mimics a residual ac-Stark effect. To overcome this problem, we optimize the Rabi frequency and detuning of the compensation laser by alternating Ramsey experimental sequences with $\tau = 0$ and $\tau \simeq 200 \ \mu s$. Thus, a slow drift is discriminated against a residual phase shift due to imperfect compensation. Limited by the shot noise of $P_D(\tau)$, any ac-Stark effect can be cancelled to within $\simeq 2\pi \cdot 30 \text{ Hz}$ in 60 s. See Fig. 2(b) for the compensation data over the course of time, each data point corresponding to 100 repetitions of the experimental sequence and a time duration of 2 s.

As an application of the compensation method, we demonstrate the sign change of a wave function, a simple building block frequently required in quantum algorithms. A driven spin-1/2 system transforms into its initial state by only a 4π rotation, whereas a 2π rotation leads to a sign change of the wave function. This phase shift of pi is the central part of the Cirac–Zoller proposal [8] for quantum gates with trapped ions [18]. Similarly, Ramsey experiments on Rydberg atoms have been performed in the microwave regime to investigate the ac-Stark shift of the electromagnetic vacuum field [19] and to perform a tunable phase gate [20].

In our experiment, the ion is first prepared in the vibrational and electronic ground state and then driven resonantly between the $|S, n = 0\rangle$ and $|D, n = 1\rangle$ states (blue axial sideband near $\Delta = +1.7$ MHz), with the ac-Stark compensation laser field switched on. Figure 4(a) shows the corresponding Rabi oscillations.

143602-3 143602-3

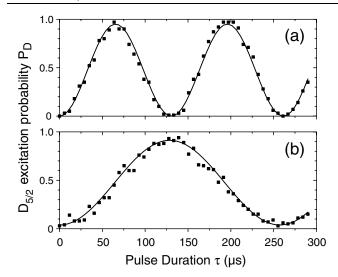


FIG. 4. (a) Resonant Rabi oscillations on the blue sideband of the $|S\rangle-|D\rangle$ transition. The period of the population oscillation is 131(1) μ s, as found from the fit to the data. (b) Ramsey $\pi/2$ pulses on the $|S\rangle-|D\rangle$ carrier transition enclose the Rabi flopping on the sideband. The phase of the $|S\rangle$ state is revealed to oscillate with a period of 257(2) μ s. The ratio of both periods is 1.96(3) and agrees well with the expected value of 2.

To measure the phase acquired during the sideband interaction, we enclosed the Rabi oscillations between two carrier ($\Delta = 0 \text{ MHz}$) Ramsey $\pi/2$ pulses with phases 0 and π . Under the first Ramsey pulse, the initial state $|S\rangle$ transforms into $(|S\rangle + i|D\rangle)/\sqrt{2}$ and is rotated back into $|S\rangle$, in case of zero sideband interaction time. If, however, the time for the sideband interaction corresponds to a 2π rotation on the blue sideband, the sign change of the wave function in the $|S\rangle$ state results in the state $(-|S\rangle + i|D\rangle)/\sqrt{2}$, which is transformed to $-i|D\rangle$ by the second Ramsey pulse. Only the 4π rotation of the qubit leads back to the initial state. The experimental finding is presented in Fig. 4(b): For a 2π rotation, near 131 μ s interaction time, the sign of the wave function is changed and thus the ion is exited, while after about 260 μ s a full 4π rotation is completed. In this example, the compensation laser corrected for an ac-Stark shift of $\delta_{\rm ac} \approx 2\pi \cdot 3.1$ kHz. Without compensation, this shift alone would have resulted in an additional phase of $\sim 0.82\pi$ in 131 μ s.

In conclusion, we have precisely measured optical ac-Stark shifts on a single ion using an optical Ramsey interferometer. The method highlights the phase evolution an atom undergoes while it is irradiated off-resonantly with light. Measuring on a single ion removes the influence of the beam intensity profile on the measurement result, typically occurring with atom samples. We have also demonstrated how to compensate for the ac-Stark shift with a simultaneous laser pulse at another frequency. The compensation enables quantum computing on optical transitions and detecting phases of multiparticle quantum interference in a straightforward way. The quality to

which the ac-Stark effect can be cancelled is proportional to the chosen Ramsey interrogation time. Therefore, it is likely that the quality of this novel phase compensation method will improve when, in the future, longer coherence times can be realized, as necessary for a large number of quantum gate operations.

This work is supported by the Austrian "Fonds zur Förderung der wissenschaftlichen Forschung" SFB15, by the European Commission (QUEST network, HPRN-CT-2000-00121, QUBITS network, IST-1999-13021), and by the "Institut für Quanteninformation GmbH."

- [1] M. A. Nielsen and I. L. Chuang, *Quantum Computation* and *Quantum Information* (Cambridge University, Cambridge, 2000).
- [2] *The Physics of Quantum Information*, edited by D. Bouwmeester, A. Ekert, and A. Zeilinger (Springer, Berlin, 2000).
- [3] M. Šašura and V. Bužek, J. Mod. Opt. 49, 1593 (2002).
- [4] D. J. Wineland, C. Monroe, W. M. Itano, D. Leibfried, B. King, and D. M. Meekhof, J. Res. Natl. Inst. Stand. Technol. 103, 259 (1998).
- [5] Ch. Roos, Th. Zeiger, H. Rohde, H. C. Nägerl, J. Eschner, D. Leibfried, F. Schmidt-Kaler, and R. Blatt, Phys. Rev. Lett. 83, 4713 (1999).
- [6] Atomic, Molecular, & Optical Physics Handbook, edited by G.W. F. Drake (American Institute of Physics, Woodbury, N.Y., 1996).
- [7] A. Steane, C. F. Roos, D. Stevens, A. Mundt, D. Leibfried, F. Schmidt-Kaler, and R. Blatt, Phys. Rev. A 62, 042305 (2000).
- [8] J. I. Cirac and P. Zoller, Phys. Rev. Lett. 74, 4091 (1995).
- [9] A. Sørensen and K. Mølmer, Phys. Rev. Lett. 82, 1971 (1999).
- [10] D. S. Weiss, B. C. Young, and S. Chu, Appl. Phys. B 59, 217 (1994).
- [11] K. Sengstock, U. Sterr, V. Rieger, D. Bettermann, J. H. Müller, and W. Ertmer, Appl. Phys. B **59**, 99 (1994).
- [12] M. Niering et al., Phys. Rev. Lett. 84, 5496 (2000).
- [13] H. Katori, T. Ido, and M. K-Gonokami, J. Phys. Soc. Jpn. 68, 2479 (1999).
- [14] A. Kaplan, M. Andersen, and N. Davidson, Phys. Rev. A 66, 045401 (2002).
- [15] N. F. Ramsey, Molecular Beams (Oxford University, New York, 1985).
- [16] D. F.V. James, Appl. Phys. B 66, 181 (1998).
- [17] Ch. Roos, Ph.D. thesis, Institut für Experimentalphysik, Innsbruck, Austria, 2000, http://heart-c704.uibk.ac.at/papers.html.
- [18] C. Monroe, D. M. Meekhof, B. E. King, W. M. Itano, and D. J. Wineland, Phys. Rev. Lett. 75, 4714 (1995).
- [19] M. Brune, P. Nussenzveig, F. Schmidt-Kaler, F. Bernardot, A. Maali, J.M. Raimond, and S. Haroche, Phys. Rev. Lett. **72**, 3339 (1994).
- [20] A. Rauschenbeutel, G. Nogues, S. Osnaghi, P. Bertet, M. Brune, J. M. Raimond, and S. Haroche, Phys. Rev. Lett. 83, 5166 (1999).

143602-4